BEFORE RETURNING TO SHORE

Pontoon return to the river ▲ Return items to RIB Shed/tuel ✓ RIB 2 cover first boats back Tie up RIBs as found and lock.

ssaccess pue

₽ RO and RIB 3 Follow remaining

.ni steod

- all boats are ashore and or ✓ Confirm with Starter/recorder
- accounted for.

BEFORE START

✓ Check course boards correct

✓ Record all boats in start area

✓ RIB 2 to guide incoming yachts

✓ RIB 3 to guide outgoing yachts

and hand sheet to

Starter/recorder.

Page 4

70 mins

between Pile 6&7 Finish on a line

adjacent mark of

ehis flag and the

Finish between

.901 Asinit/tinish line.

and proceed to

the required side

Pass this mark on

the club

the course

✓ Report retirements to the Race box.

Page 5

- how to shorten ✓ Target average race duration
- Fleet
- ✓ Measure average lap time
- ✓ Consider where, when and
- ✓ RIB 3 to follow last start

✓ Track Leaders and Last of each

DURING THE RACE

✓ Allocate RIBs to a course areas

✓ Move RIBs from pontoon ASAP so dinghies can launch ✓ RIB 2 to follow first start out

- ✓ Talk to Monthly Coordinator ✓ Confirm Tide Hi/Lo time and ✓ Set Courses
 - ✓ Confirm start sequence

ON ARRIVAL

- ✓ Brief RHIB crews and
 - Starter/recorder.
- ✓ Inflatable mark if needed

Page 3

detects

store

trom grateful sailors

▲ Attend Bar to collect thanks

Defects@warsashsc.org.uk

✓ Complete RIB Check list and log

WHEN BACK ASHORE

- ✓ RIB Checklist

8 9364

✓ Flags

- ✓ Understand forecast Wind
- Speed and Direction

flow during race

- ✓ Confirm your crew is still available
- ✓ Plan to arrive at LQ 1700-1730

Print this off a week before your Duty.

POCKET GUIDE

RACE OFFICER / RIB CREW

WARSASH SAILING CLUB

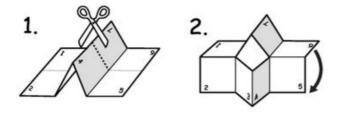
Page 2

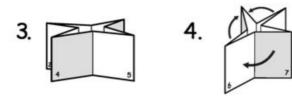
✓ Note Sunset time ✓ Assess course options

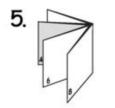


IN DAYS BEFORE DUTY

Instructions to fold this guide







Backup outside finish Log

Sail	Finish time	Sail	Finish time	Sail	Finish time
Number	HH:MM:SS	Number	HH:MM:SS	Number	HH:MM:SS

Sail Number	Finish time HH:MM:SS	Sail Number	Finish time HH:MM:SS	Sail Number	Finish time HH:MM:SS